# **NBAD UAE Trading Fund**

28 January 2004

31 December 2019

Not Applicable

UAE

110.34

16.9192

AED 500

AED

## UTF - December 2019

**Key Facts** 

Domicile

**Inception Date** 

Fund Size (mn)

**Base Currency** 

NAV

**NAV Date** 

Benchmark

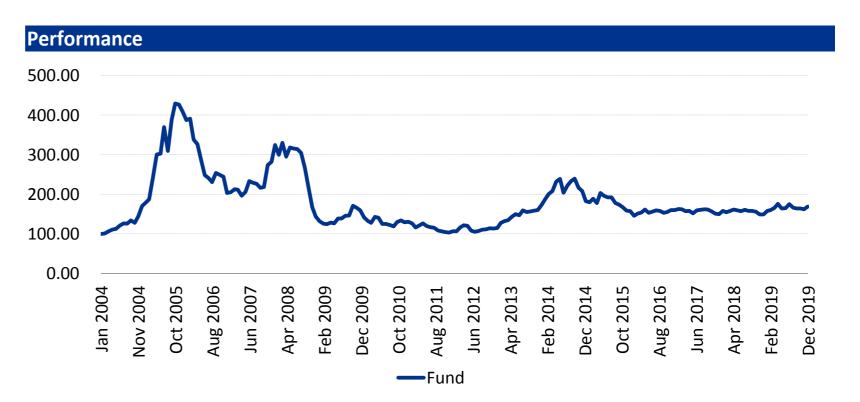
Minimum

Investment

Fu	nd بنــك أبـوظبــي الأول Stronger FABB First Abu Dhabi Bank
	Investment Objective
	The Fund aims to capture short-term trading opportunities arising primarily in UAE equities.
	The Fund aims to provide attractive returns over medium-term, while reducing directional
	downward risk in the underlying markets. The Fund will invest in a portfolio of UAE, Middle
	East and North Africa (MENA) equities and related securities including third party collective
	investment schemes, across sectors, whether listed on the Dubai or Abu Dhabi Financial
	Markets or, where appropriate, purchased through 'over the counter' arrangements. The
	purchase and sale of assets will be dependent on market volatility and the relative asset
	attractiveness at a given time. The Fund Managers will seek returns over the short-term via



## e returns over medium-term, while reducing directional arkets. The Fund will invest in a portfolio of UAE, Middle ities and related securities including third party collective rs, whether listed on the Dubai or Abu Dhabi Financial urchased through 'over the counter' arrangements. The e dependent on market volatility and the relative asset en time. The Fund Managers will seek returns over the short-term via active management, sector rotation, stock picking and cost-effective trading.



	1 Month	3 Months	6 Months	1 Year	3 Years	5 Years	SI
Fund	4.45%	3.22%	2.67%	13.73%	1.83%	-1.54%	3.36%

3 Years, 5 Years and Since Inception (SI) performance is annualized.

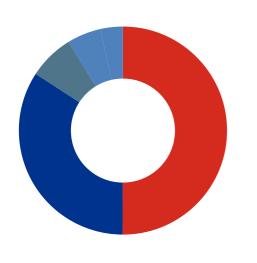
	YTD	2018	2017	2016	2015	2014
Fund	13.73%	-0.51%	-6.69%	2.06%	-14.13%	5.64%

Fund performance is calculated net of fees Since Inception (SI) of the Fund.

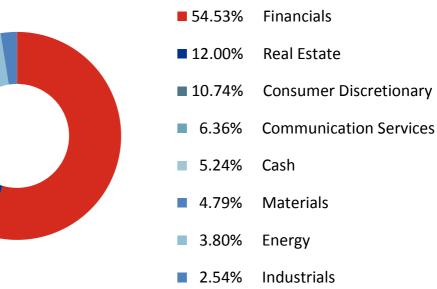
Sector Allocation

Subsequent Investment	AED 1		
Dealing Frequency	Daily - Sunday to Thursday		
Dividend Frequency	Not Applicable		
Bloomberg Ticker	NBADUTF UH EQUITY		
ISIN	NA		
Subscription Fee	0 to 1%		
Management Fee	2.00% plus performance fee*		
Fund Manager	First Abu Dhabi Bank PJSC - Investment Management		
Custodian	First Abu Dhabi Bank PJSC		
Administrator	Apex Fund Services Ltd		
*10% of the excess performance of the fund over the benchmark provided the NAV exceeds the previous highest NAV on which the performance fee was paid.			

#### **Country Allocation**





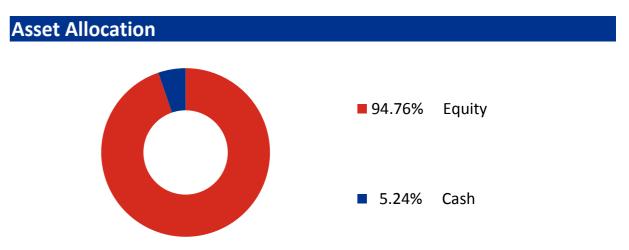


# FAB Investment Management | www.bankfab.com

# **NBAD UAE Trading Fund - December 2019**



Key Statistics	
Fund Volatility	9.82%
Benchmark Volatility	
Tracking Error	
Information Ratio	
Alpha	
Rolling 1 Year data	



### **Top Holdings**

EMIRATES NBD PJSC	8.02%
DUBAI ISLAMIC BANK	7.02%
ALDAR PROPERTIES PJSC	7.02%
FIRST ABU DHABI BANK PJSC	6.34%
AL RAJHI BANK	6.20%

#### **For More Information**

Please call us at +971 2 692 0609 or email us at fundmanagement@bankfab.com Webite: www.bankfab.com

#### Disclaimer

The Fund is a collective investment fund authorized by the Securities & Commodities Authority of the UAE. This report is provided for information purposes only. The report is based on available information and is deemed reliable, but no assurance is given as to its accuracy, or completeness. First Abu Dhabi Bank PJSC is not accountable for any decision based on the contents of this report. Neither the information, nor the opinions contained herein are to be construed as an offer to buy and/or sell securities mentioned above. Past performance is no indication of current or future performance, and it does include the commissions and costs incurred on the issue and redemption of shares. First Abu Dhabi Bank PJSC is licensed by the Central Bank of the UAE.

FAB Investment Management | www.bankfab.com

